Product: Integrated LED - Flush Mount

Product Code(s): ILFM36



Product Details

Type: Integrated LED Flush Mount

Usage: Indoor Dry Location

Mounting: Ceiling

Materials: Metal and Acrylic Diffuser

Power: 40 Watts, 70 Watts

Voltage: 100-277V AC/220-240V AC Dimmable: Yes, TRIAC Dimming

Light Source: LED

LED Lifespan: 30,000 Hours

LED Colour Temperature: 2700-6000K Luminous Efficacy: 60-70 Lumens/Watt

CRI>80

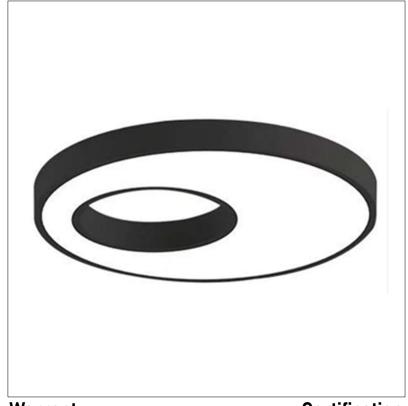
Lumen Output:

2400 Lumens – 40 Watt Fixture 4200 Lumens – 70 Watt Fixture

Beam Angle: 120°

Dimensions (inch):

23.62 (D) X 3.94 (H) – 40 Watt Fixture 31.5 (D) X 3.94 (H) – 70 Watt Fixture



Warranty

24 Months from 9

36 Months from Shipment







Finish: Oil Rubbed Bronze (ORB), Brushed Nickel (BN), Chrome (CH), Brass (BR) Powder Coated Finish: White (WH), Black (BK), Gray (GR)

** Custom finish as requested

Standard finishes



Powder coated finishes



Disclaimer:

- * Product details are subject to change without prior notice
- * Please contact nearest Meomi Lighting team/representative for all engineered solutions requirements
- * Products may vary from the picture(s) provided in this data sheet